

FLORIDA SOLAR ENERGY CENTER

Creating Energy Independence

Improved Hot Water Code Calculation

FSEC-CR-2066-17

DRAFT Final Report

June 1, 2017

Submitted to

Department of Business and Professional Regulation Office of Codes and Standards 2601 Blair Stone Road Tallahassee, FL 32399 Contract No. 132677

Submitted by

Jeffrey Sonne, Philip Fairey and Robin Vieira

Copyright ©2017 Florida Solar Energy Center/University of Central Florida All Rights Reserved.

> 1679 Clearlake Road Cocoa, Florida 32922, USA (321) 638-1000

www.floridaenergycenter.org



A Research Institute of the University of Central Florida

Disclaimer

The Florida Solar Energy Center/University of Central Florida nor any agency thereof, nor any of their employees, makes any warranty, express or implied, or assumes any legal liability or responsibility for the accuracy, completeness, or usefulness of any information, apparatus, product, or process disclosed, or represents that its use would not infringe privately owned rights. Reference herein to any specific commercial product, process, or service by trade name, trademark, manufacturer, or otherwise does not necessarily constitute or imply its endorsement, recommendation, or favoring by the Florida Solar Energy Center/University of Central Florida or any agency thereof. The views and opinions of authors expressed herein do not necessarily state or reflect those of the Florida Solar Energy Center/University of Central Florida or any agency thereof.

Executive Summary

The purpose of this research project is fourfold:

- Identify domestic hot water (DHW) waste sources
- Characterize the implications of climatic differences on hot water use
- Characterize the energy impacts of hot water recirculation systems and controls
- Recommend Florida-specific methods that can be employed in the Florida Energy Conservation Code for residential hot water use and energy consumption calculations.

Results of a DHW distribution literature review performed for this project paralleled previous research that showed that a number of significant factors impinging on hot water energy use are not considered by standard DHW energy use calculations in building energy codes, including the Florida Energy Conservation Code. These factors include climate variation effects on hot water use, DWH distribution system design and recirculation system pump control.

An interactive DHW energy consumption calculation spreadsheet that incorporates climate variation effects, DWH distribution system design and recirculation system pump control was adapted for Florida use. The spreadsheet was used to evaluate the impacts of including these additional DHW factors in energy use calculations. The same expanded calculation procedure was then incorporated into EnergyGauge[®] USA energy simulation software to evaluate the impacts of these additional DHW factors on performance energy code compliance.

One of the most significant improvements provided by the new DWH calculation procedure stems from a better accounting of how the water mains temperatures impact the average daily quantity of hot water use (gallons per day). Figure E-1 shows that because the proposed (new) calculation procedure includes climatic considerations, the quantity of hot water use is significantly lower for Florida's warm climate than it is using the current (old) calculation procedure. A spreadsheet evaluation showed the new calculation procedure to provide corresponding DHW energy use savings.

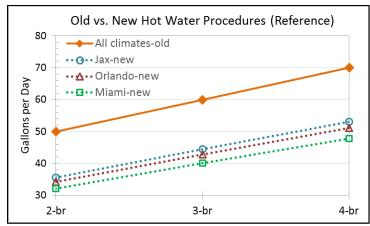


Figure E-1. Hot water use quantity in gallons per day (gpd) predicted by current (old) and proposed (new) DHW calculation procedures

In addition to better accounting of how water mains temperatures affect hot water use, the new calculation procedure includes five hot water system characteristics that are currently not considered in residential Florida Energy Code hot water calculations:

- Recirculation DHW distribution systems
- Pipe insulation
- Fixture flow efficiency (standard or "low-flow")
- Pipe length
- Drain water heat recovery (DWHR).

EnergyGauge USA simulations were run to assess the impacts of including both the climatebased water temperature changes and these additional characteristics in performance energy code calculations. Figure E-2 provides a sample of the results, showing current and new procedure performance compliance e-Ratios for a 3 bedroom Orlando example house for each of nine cases analyzed.

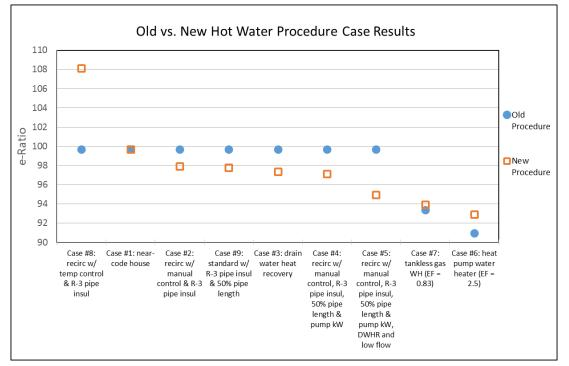


Figure E-2. Total e-Ratios predicted by current (old) and proposed (new) DHW calculation procedures for nine hot water distribution design and equipment efficiency variation cases analyzed, organized from left to right by proposed procedure (new) e-Ratio.

Finally, code change language that would incorporate the new DWH calculation procedure into the Florida Energy Conservation Code is provided for consideration by the Florida Building Commission.

Contents

Disclaimer	i
Executive Summary	ii
Contents	iv
Introduction	1
Task 1 Literature Review	1
Task 2 Draft Calculation Procedure	3
Task 3 Energy Use Comparison	4
Task 4 Energy Code Performance Score Comparison	6
Discussion	.10
Recommendations	.13
Acknowledgements	.14
References	.14
APPENDIX	. 17

Introduction

The purpose of this research project is fourfold:

- Identify domestic hot water (DHW) waste sources
- Characterize the implications of climatic differences on hot water use
- Characterize the energy impacts of hot water recirculation systems and controls
- Recommend Florida-specific methods that can be employed in the Florida Energy Conservation Code for residential hot water use and energy consumption calculations.

The study includes a literature review, research report and recommendations suitable for consideration by the Florida Building Commission in determining the most appropriate Florida-specific methods, procedures and calculations for determining the energy use effectiveness of DHW systems in the Florida Energy Code for Residential Buildings.

Specific activities include four main tasks:

- Task 1) Literature review of NREL, LBNL, ASHRAE, DOE Building America databases and general search of "hot water distribution" and "energy" key words: A listing of documents reviewed for this task is included in the Appendix and a summary of the literature review findings is included below.
- Task 2) Draft DHW calculation procedure: A draft interactive DHW energy consumption calculation spreadsheet and corresponding draft proposed code language changes were provided with the interim project report and are included in the Appendix of this report (the spreadsheet is presented as a separate deliverable; a "cover sheet" example of the energy consumption calculation from the spreadsheet is included here).
- Task 3) DHW energy use comparison: DHW energy use for 2, 3, and 4-bedroom homes in Miami, Orlando and Jacksonville calculated with the proposed new calculation procedure is compared with DHW use determined by the current code calculation procedure.
- Task 4) Energy Code performance comparison: An EnergyGauge[®] USA simulation comparison of overall energy code performance scores (e-Ratios) using the current DHW procedure verses the proposed new DHW procedure is included in this report.

Task 1 Literature Review

A literature review was performed searching on "hot water distribution" and "energy" terms in the National Renewable Energy Laboratory (NREL), Lawrence Berkeley National Laboratory (LBNL), ASHRAE and Department of Energy (DOE) Building America databases. A general "hot water distribution" and "energy" Google search was also performed. A listing of pertinent documents identified via these searches is included in the Appendix.

Findings from the literature review and background hot water systems research show that a number of significant factors impinging on hot water energy use are not considered by standard DHW energy use calculations in building energy codes, including the Florida Building Code for

Energy Conservation. There are three principal factors that are not adequately considered by standard building energy code hot water calculations:

- The fact that service water temperatures (T_{mains}) vary from climate location to climate location is not adequately considered in determining the quantity of hot water use (gallons per day) by standard models (Burch and Christensen 2007), (Burch and Thornton 2012), (Parker et al. 2015)
- The fact that domestic hot water distribution system design significantly impacts both the hot water use quantity (hot water waste) and hot water energy consumption (piping heat loss) is not adequately considered by standard models (Lutz 2011), (Shein 2016)
- The fact that devices like hot water recirculation pumps, which can reduce the quantity of hot water use (by up to 15%), can dramatically increase hot water energy use (by up to 250%) is not adequately considered by standard models (Klein 2014a).

Measurement of hot water energy use in the field shows a distinct climatic influence on hot water energy use. The field research consistently shows that seasons and locations with lower outdoor temperatures have larger hot water energy use and seasons and locations with higher outdoor temperatures have smaller hot water energy use (Parker et al. 2015). Figure 1

presents an example from research conducted by Merrigan in Florida between 1982 and 1983 (Merrigan 1988). As illustrated in Figure 1, the estimated service water temperature (T_{mains}) varies inversely with the amount of hot water needed to produce a use temperature commensurate with showering and other human needs ($T_{use} \approx 105$ F). Thus, as illustrated in Figure 1, when T_{mains} temperatures are high, it takes much less hot water to reach this T_{use} temperature than when T_{mains} temperatures are low.

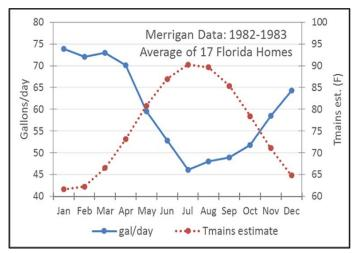


Figure 1. Measured DHW gallons per day in 17 Florida Homes from research conducted in 1982-1983.

DHW research also shows that hot water use includes significant wasted hot water use due to DHW system distribution system losses. Typical hot water distribution system losses are estimated to be about 20% of typical hot water energy consumption or about 10 gallons per day as a national average (Lutz 2005), (Van Decker 2014). The quantity of hot water waste depends on three principle factors (Parker et al. 2015):

- The length and diameter of the hot water piping (i.e. the volume of hot water left in the piping) (Klein 2014b)
- The amount of hot water piping insulation (Shein 2015), (NAHB 2010)

• The time between multiple hot water events that use the same hot water piping (Lutz and Melody 2012), (Burch and Thornton 2012), (Klein 2014c).

Parker goes on to explain:

The first two of these factors are self-evident but the third factor can be more difficult to grasp. The time interval between multiple hot water events that use the same piping is important because it determines the quantity of heat that will be lost from the piping between hot water events. If two hot water events follow one another within a very short time period (e.g. two showers, one right after another), the hot water waste quantity will be very similar to a single event. However, if sufficient time elapses between two events, then all of the residual hot water left in the piping following both events will be lost to the surroundings.

As noted above, hot water recirculation systems can reduce the quantity of hot water used but can also dramatically increase energy use depending on if or how they are controlled. It is therefore important that both the benefits and potential drawbacks of these systems also be accounted for in code calculation procedures. A monitored 2014 Building America study (Henderson and Wade 2014) and 2015 forum presentation (Klein 2015) provide further discussion on recirculation system benefits and drawbacks.

The literature review identified additional factors that affect hot water energy use such as household demographics (Parker et al. 2015) and variability of daily hot water use (Lutz et al. 2011). Although these factors may improve predicting the DHW energy use of a specific existing household, the application to codes that apply to new unoccupied houses is limited and therefore not considered for this study.

Task 2 Draft Calculation Procedure

Hot water distribution system efficiency factors and pertinent conservation measures are largely addressed in the industry vetted ANSI/RESNET 301-2014 Addendum A-2015 (ANSI/RESNET 2015), (BSR/RESNET 2014). As a result, this Addendum was used as the starting point for the new Florida hot water calculation procedure. Florida-specific adaptations to the RESNET procedure include calculation by month and Florida climate adjustment.

In addition to better accounting of how water mains temperatures affect hot water use, the new calculation procedure includes five hot water system characteristics that are currently not considered in residential Florida Energy Code hot water calculations:

- Recirculation DHW distribution systems
- Pipe insulation
- Fixture flow efficiency (standard or "low-flow")
- Pipe length
- Drain water heat recovery (DWHR).

An interactive hot water energy consumption calculation spreadsheet that uses the new calculation procedure and corresponding draft proposed code language changes were provided with the interim project report. The spreadsheet is presented as a separate deliverable. A "cover sheet" example of the energy consumption calculation from the spreadsheet is included in the Appendix of this report. The energy consumption spreadsheet provides an interactive means of comparing estimated hot water energy use using the new procedure with estimated hot water energy use from the current, or "old" procedure. The energy use changes with project location, hot water distribution characteristics and conservation measures. The draft of our proposed code language is included in the Appendix.

Existing Florida Energy Code hot water conservation credits such as solar thermal collectors and heat recovery units (HRUs) are addressed "upstream" of the new calculation procedure so credit remains for these options if the new procedure is approved for code use.

Task 3 Energy Use Comparison

The hot water energy consumption calculation spreadsheet described above was used to compare the estimated annual hot water energy use of a sample house using the current DHW calculation procedure with the energy use resulting from using the new calculation procedure.

The comparison used two, three and four bedroom, 2,000 sq. ft., one-story sample houses with baseline efficiency electric water heaters in three Florida cities: Miami, Orlando and Jacksonville. Pertinent sample house characteristics are shown in Table 1.

	Entry for
Component	All Cities
Conditioned floor area (ft ²)	2,000
Number of stories	1
Number of bedrooms*	2/3/4
Water heater size (gallons)	50
Water heater EF (Electric)	0.948
Hot water distribution	Non-recirculation
Hot water pipe length (ft.)	99.44
Hot water pipe insulation	None
Hot water fixture flow	Standard
Drain water heat recovery	No

Table 1. Energy Use Comparison Sample House Characteristics.

* Each house was run with 2, 3 and 4 bedrooms with no additional changes to the inputs.

Table 2 shows the hot water energy use results in each of the three modeled Florida cities. The negative differences between the current and new procedure mean that, owing to its climate-specific hot water use calculation, the new procedure estimates lower hot water energy use in each Florida case. The same results are shown graphically in Figure 2. It is important to point

out that these results are almost entirely due to the fact that the quantity of hot water use in current code procedures is based solely on the number of bedrooms in the home such that the gallons per day (gpd) of hot water use equals 30 + 10 * number of bedrooms. Thus, 50 gpd, 60 gpd and 70 gpd for 2, 3 and 4 bedroom homes, respectively. Because the proposed new calculation procedure includes climatic considerations, the quantity of hot water use is significantly lower for Florida's warm climate than a national average. Figure 3 illustrates this fact graphically.

	2 Bed	2 Bedroom		3 Bedroom		4 Bed	room
City	Energy	Change		Energy	Change	Energy	Change
	Use (kWh)	(new-old)		Use (kWh)	(new-old)	Use (kWh)	(new-old)
Jax-old	2,105			2,515		2,925	
Jax-new	1,692	-413		2,101	-414	2,497	-428
Orl-old	1,942			2,320		2,698	
Orl-new	1,515	-428		1,879	-441	2,232	-466
Mia-old	1,730			2,066		2,403	
Mia-new	1,283	-447		1,590	-477	1,887	-516

 Table 2. Sample House Hot Water Energy Use Estimates for Current (Old) vs. New Calculation Procedures.

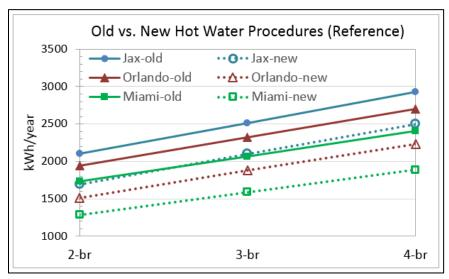


Figure 2. Sample house electric hot water energy use estimates for current vs. new calculation procedures.

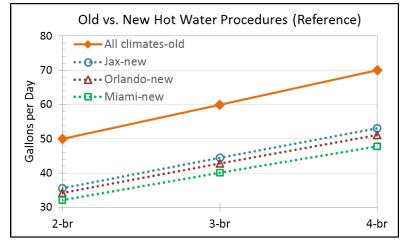


Figure 3. Hot water use quantity in gallons per day (gpd) predicted by current (old) and proposed (new) DHW calculation procedures.

Task 4 Energy Code Performance Score Comparison

EnergyGauge USA energy simulation software, which is currently used for 2014 Florida Energy Code compliance calculations, was used for the comparison of overall energy code performance scores (e-Ratios) using the current hot water calculation procedure compared with the new procedure.

The comparison used an all-electric, 2,000 sq. ft., single family, "near-code" sample house modeled in three Florida cities: Miami, Orlando and Jacksonville. The sample house characteristics are shown in Table 3.

	Location					
Component	Miami	Orlando	Jacksonville			
Conditioned floor area (ft ²)	2,000	2,000	2,000			
Number of stories	1	1	1			
Foundation type	SOG	SOG	SOG			
Floor perimeter R-value	0	0	0			
Wall type	Wood Frame	Wood Frame	Wood Frame			
Wall insul. R-value	13	13	13			
Wall solar absorptance	0.75	0.75	0.75			
Window area (ft ²)	300	300	300			
Window U-factor	0.5	0.4	0.4			
Window SHGC	0.25	0.25	0.25			
Roofing material	Comp. Shingles	Comp. Shingles	Comp. Shingles			
Roof solar absorptance	0.75	0.75	0.75			
Attic ventilation	Vented 1/300	Vented 1/300	Vented 1/300			

Ceiling insul. R-value	30	38	38
Envelope ACH50 (air chng/hr @ 50pa)	5	5	5
HP SEER / HSPF	14 / 8.2	14 / 8.2	14 / 8.2
AHU location	Garage	Garage	Garage
Duct insul. R-value	8	8	8
Duct location	Attic	Attic	Attic
Duct leakage	Qn _{out} = 0.04	Qn _{out} = 0.042	Qn _{out} = 0.048
Heating / Cooling set points (°F)	72 / 75	72 / 75	72 / 75
Number of bedrooms*	2/3/4	2/3/4	2/3/4
Water heater size (gallons)	40	40	40
Water heater EF (Electric)	0.948	0.948	0.948
Water heater location	Garage	Garage	Garage
Water heater heat trap	Yes	Yes	Yes
Hot water piping length	99.44 ft.	99.44 ft.	99.44 ft.
Hot water pipe insul.	None	None	None
Hot water fixture flow	Standard	Standard	Standard
Hot water distribution	Non-recirculation	Non-recirculation	Non-recirculation

* Each house was run with 2, 3 and 4 bedrooms without any additional changes to the conditioned floor area or other envelope characteristics.

Energy code compliance simulation runs included the near-code sample house and eight hot water distribution design and equipment efficiency variation cases:

- 1) Near-code sample house (standard hot water distribution system)
- Recirculation system with manual control and R-3 pipe insulation (recirculation system with manually controlled on/off, 178.89 ft. loop length, 10 ft. branch piping length and 50 Watt pump)
- 3) Drain water heat recovery (DWHR); no other changes from Case #1 near-code house
- 4) Recirculation with manual control and 50% pipe length and pump power, and R-3 pipe insulation
- 5) Same as Case #4 plus DWHR and low-flow fixtures
- 6) Heat pump water heater (HPWH) with EF = 2.5; no other changes from Case #1 house
- 7) Tankless natural gas water heater with EF = 0.83; no other changes from Case #1 house
- 8) Recirculation with temperature control (recirculation on/off controlled via temperature sensor instead of manual control) and R-3 pipe insulation
- 9) Standard distribution system with 50% pipe length and R-3 pipe insulation.

After each house was entered in EnergyGauge USA, performance code compliance calculations were run to estimate cooling, heating and water heating reference and proposed home loads and corresponding e-Ratios for the current, or "old" hot water calculation procedure and for

the proposed, or "new" calculation procedure. An e-Ratio of 100 or less is required to pass the performance compliance method¹.

Table 4 shows the total combined (cooling, heating and water heating) e-Ratio results for all nine cases in each of the three modeled Florida cities. Positive differences between the old (current) and new procedure e-Ratio values mean that the new procedure has a higher e-Ratio than the old procedure while negative differences mean the new procedure provides a lower e-Ratio.

		2 Be	edroom	3 Bedroom		4 Be	edroom
Case		e-Ratio	Change	e-Ratio	Change	e-Ratio	Change
			(new-old)		(new-old)		(new-old)
	Jax-old	99.67		99.68		99.67	
	Jax-new	99.64	-0.03	99.67	-0.01	99.67	-0.01
#1 Near-Code	Orl-old	99.63		99.68		99.60	
House	Orl-new	99.62	-0.01	99.67	-0.01	99.59	-0.01
	Mia-old	100.46		100.24		100.05	
	Mia-new	100.47	0.01	100.22	-0.02	100.05	0.00
	Jax-old	99.67		99.68		99.67	
#2 Recirc. w/	Jax-new	97.86	-1.81	97.59	-2.09	97.38	-2.30
manual control	Orl-old	99.63		99.68		99.60	
and R-3 pipe	Orl-new	98.11	-1.52	97.92	-1.76	97.65	-1.95
insulation	Mia-old	100.46		100.24		100.05	
	Mia-new	99.57	-0.89	99.15	-1.09	98.87	-1.18
	Jax-old	99.67		99.68		99.67	
	Jax-new	97.34	-2.33	96.80	-2.88	96.26	-3.41
#3 Drain water	Orl-old	99.63		99.68		99.60	
heat recovery	Orl-new	97.77	-1.86	97.37	-2.31	96.87	-2.74
	Mia-old	100.46		100.24		100.05	
	Mia-new	99.46	-1.00	98.93	-1.31	98.53	-1.53
	Jax-old	99.67		99.68		99.67	
#4 Recirc. w/	Jax-new	97.12	-2.55	96.71	-2.97	96.34	-3.34
manual control,	Orl-old	99.63		99.68		99.60	
R-3 pipe ins., 50%	Orl-new	97.48	-2.15	97.15	-2.53	96.79	-2.81
pipe length and	Mia-old	100.46		100.24		100.05	
pump kW	Mia-new	99.18	-1.28	98.68	-1.56	98.33	-1.72

 Table 4. Old and New Hot Water Calculation Procedure e-Ratio Comparison for Sample House

 with Nine Hot Water Distribution, Equipment Efficiency and Conservation Measure Variations.

¹ Section R405 of Florida Energy Conservation Code provides more information on calculating performance compliance e-Ratios.

		2 Be	edroom	3 Be	edroom	4 Be	droom
Case		e-Ratio	Change	e-Ratio	Change	e-Ratio	Change
			(new-old)		(new-old)		(new-old)
#5 Recirc. w/	Jax-old	99.67		99.68		99.67	
manual control,	Jax-new	94.96	-4.71	94.01	-5.67	93.12	-6.55
R-3 pipe ins., 50%	Orl-old	99.63		99.68		99.60	
pipe length and	Orl-new	95.74	-3.89	94.95	-4.72	94.16	-5.44
pump kW, DWHR	Mia-old	100.46		100.24		100.05	
and low flow	Mia-new	98.21	-2.26	97.43	-2.81	96.83	-3.22
	Jax-old	91.57		89.99		88.53	
#6 Heat pump	Jax-new	93.52	1.96	91.86	1.86	90.37	1.84
water heater (EF =	Orl-old	92.33		90.97		89.54	
2.5)	Orl-new	94.31	1.98	92.91	1.94	91.47	1.93
- /	Mia-old	95.51		94.33		93.20	
	Mia-new	97.16	1.65	95.94	1.62	94.89	1.70
	Jax-old	93.16		92.58		92.02	
	Jax-new	93.76	0.60	93.09	0.51	92.47	0.45
#7 Tankless gas	Orl-old	93.91		93.36		92.82	
WH (EF = 0.83)	Orl-new	94.56	0.65	93.93	0.57	93.34	0.53
	Mia-old	96.64		96.06		95.53	
	Mia-new	97.22	0.58	96.58	0.52	96.05	0.53
	Jax-old	99.67		99.68		99.67	
#8 Recirc. w/	Jax-new	107.74	8.07	109.45	9.77	111.10	11.42
temperature	Orl-old	99.63		99.68		99.60	
control and R-3	Orl-new	106.61	6.98	108.12	8.44	109.44	9.84
pipe ins.	Mia-old	100.46		100.24	_	100.05	
	Mia-new	104.87	4.40	105.54	5.30	106.29	6.24
				00.00		 00.6-	
	Jax-old	99.67		99.68	• • • •	99.67	
#9 Standard w/ R-	Jax-new	97.76	-1.91	97.44	-2.24	97.16	-2.52
3 pipe ins. and	Orl-old	99.63		99.68		99.60	
50% pipe length	Orl-new	98.03	-1.60	97.77	-1.91	97.47	-2.13
	Mia-old	100.46		100.24		100.05	
	Mia-new	99.50	-0.96	99.05	-1.18	98.75	-1.30

A comparison showing current and new procedure e-Ratios for the 3 bedroom Orlando house for each case analyzed is provided in Figure 4 organized from left to right from the highest new e-Ratio to the lowest new e-Ratio.

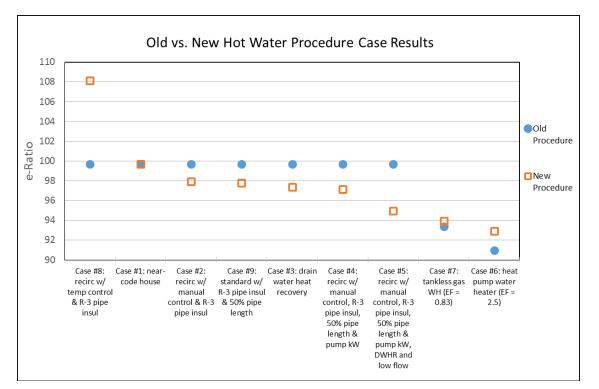


Figure 4. Total e-Ratios predicted by current (old) and proposed (new) DHW calculation procedures for the nine hot water distribution design and equipment efficiency variation cases analyzed, organized from left to right by proposed procedure new e-Ratio.

Discussion

Code Performance Score Comparisons

The summary of Task 4 energy code performance score comparison results (Table 4 above) shows total, combined (cooling, heating and water heating) e-Ratio impacts for the various distribution, equipment efficiency and conservation measures analyzed. These results are further discussed by Case # below.

The Case #1 e-Ratio comparison for the near-code house shows only insignificant e-Ratio differences between the old (current) calculation procedure and new procedure. Both the reference and proposed design hot water loads are equally lower for the new procedure. The slight differences in the Case #1 results are due to hot water having slightly less weight in the combined (cooling, heating and water heating) new procedure and to rounding error.

Cases #2 provides total e-Ratio results for a recirculation system with manual control and R-3 pipe insulation and Case #4 is the same system with 50% pipe length and pump power use. The

new procedure lowers the total e-Ratio for these distribution options by 0.89 points for the Case #2 two bedroom house in Miami to 3.34 points for the Case #4 four bedroom house in Jacksonville. Code adoption of the new DHW calculation procedure would provide a small to moderate performance compliance credit for manually controlled recirculation with R-3 pipe insulation as compared with to the current DHW procedure.

The Case #3 total e-Ratio comparison results for the drain water heat recovery system show the new procedure to lower the total, combined e-Ratio from 1.00 point for the two bedroom house in Miami to 3.41 points for the four bedroom house in Jacksonville. Code adoption of the new DHW calculation procedure would provide a small to moderate performance compliance credit for drain water heat recovery relative to the current DHW procedure.

The Case #5 total e-Ratio comparison shows results for adding a drain water heat recovery system and low flow fixtures to the Case #4 manually controlled recirculation distribution system with R-3 pipe insulation and 50% pipe length and pump power. This configuration combines all potential DHW saving measures. The new procedure lowers the total, combined e-Ratio for this distribution system from 2.26 points for the two bedroom house in Miami to 6.55 points for the four bedroom house in Jacksonville. Code adoption of the new DHW calculation procedure would provide a moderate to large performance compliance credit for this distribution system and conservation measure combination relative to the current DHW procedure.

Comparison Cases #6 and #7 provide total e-Ratio results for specifying an EF-2.5 heat pump water heater and EF-0.83 tankless gas water heater respectively (with no distribution system or conservation measure changes from the Case #1 near-code house). The new DHW procedure with these equipment options increase the total, combined e-Ratio. The tankless gas water heater gains between 0.45 and 0.65 e-Ratio points and the heat pump water heater gains between 1.62 and 1.98 e-Ratio points. The overall impact of current hot water system improvements will be slightly less in the new procedure as water heating becomes a smaller fraction of the overall e-Ratio. Impact for heat pump water heater is larger than the normalized DHW load for the tankless gas water heater is larger than the normalized DHW load for the tankless gas water heater in both the current and the new DHW calculations but the difference between the old and new calculation is less for the tankless gas system than for the heat pump system. Code adoption of the new DHW calculation specifies performance compliance total e-Ratios for tankless gas

equipment by a small amount and heat pump water heaters by a somewhat larger amount compared with the current DHW procedure.²

The Case #8 total e-Ratio comparison shows the results for the same distribution system used in Case #2-- recirculation system and R-3 pipe insulation-- except instead of manual control for the recirculation system that was specified for Case #2, the recirculation system for Case #8 is temperature controlled. Note that the draft 6th edition 2017 code does not allow this type of recirculation control. We calculated it in the event it is considered or perhaps to indicate why it is not allowed. This change in control strategy significantly increases the total, combined e-Ratios for all new DHW procedure runs, from 4.40 points for a two bedroom house in Miami to 11.42 points for a four bedroom house in Jacksonville. Code adoption of the new DHW calculation procedure would significantly increase performance compliance total e-Ratios for temperature controlled recirculation distribution systems, if allowed, as compared with the current DHW procedure.

The Case #9 total e-Ratio comparison shows results for a standard distribution system with R-3 pipe insulation and 50% pipe length. The new procedure lowers the total, combined e-Ratio for this distribution and conservation measure option from 0.96 points for the two bedroom house in Miami to 2.52 points for the four bedroom house in Jacksonville. Code adoption of the new DHW calculation procedure would provide a small to moderate performance compliance credit for R-3 pipe insulation and 50% pipe length relative to the current DHW procedure. This distribution option can be compared with the manually controlled recirculation distribution option with R-3 pipe insulation and 50% pipe length and pump power (Case #4), which provides slightly greater performance compliance credit.

Controls for Recirculation Systems

One additional observation is made regarding the language used in the draft 6th Edition (2017) Florida Energy Conservation Code regarding controls for hot water recirculation systems. The mandatory circulation system control requirements in Section R403.5.1.1 (below) are not explicit, leaving questions as to what is intended by phrases such as "the identification of a demand" and "at the desired temperature."

R403.5.1.1 Circulation systems. Heated water circulation systems shall be provided with a circulation pump. The system return pipe shall be a dedicated return pipe or a cold water supply pipe. Gravity and thermosyphon circulation

² The heat pump analysis is for a 40 gallon tank. Once the tank size is greater than 55 gallons the reference house has the efficiency of a heat pump and savings due to heat pumps will be less.

systems shall be prohibited. Controls for circulating hot water system pumps shall start the pump based on the identification of a demand for hot water within the occupancy. The controls shall automatically turn off the pump when the water in the circulation loop is at the desired temperature and when there is no demand for hot water.

In Section R403.5.2, the draft 2017 code provides control requirements for demand recirculation systems:

R403.5.2 Demand recirculation systems. A water distribution system having one or more recirculation pumps that pump water from a heated water supply pipe back to the heated water source through a cold water supply pipe shall be a *demand recirculation water system*. Pumps shall have controls that comply with both of the following:

- 1. The control shall start the pump upon receiving a signal from the action of a user of a fixture or appliance, sensing the presence of a user of a fixture or sensing the flow of hot or tempered water to a fixture fitting or appliance.
- 2. The control shall limit the temperature of the water entering the cold water piping to 104°F (40°C).

Since Section R403.5.2 provides clarification of recirculation system control requirements, Section R403.5.1.1 should stipulate controls be in accordance with Section R403.5.2:

R403.5.1.1 Circulation systems. Heated water circulation systems shall be provided with a circulation pump. The system return pipe shall be a dedicated return pipe or a cold water supply pipe. Gravity and thermosyphon circulation systems shall be prohibited. Controls for circulating hot water system pumps shall start the pump based on the identification of a demand for hot water within the occupancy. The controls shall automatically turn off the pump when the water in the circulation loop is at the desired temperature and when there is no demand for hot water. <u>Controls shall be in accordance with Section R403.5.2</u>.

Recommendations

The intent of the Florida Energy Conservation Code is to regulate the design and construction of buildings to effectively use and conserve energy over each building's useful life, while also permitting innovative approaches and techniques (Section R101.3). As shown in this report, climate-specific effects on domestic hot water use, the hot water distribution system type employed, and the use of conservation measures can significantly affect residential energy use and conservation. The draft proposed code change language delivered in the Appendix of this report provides a vetted, comprehensive means of accounting for these factors in performance

energy code calculations, and is therefore recommend for adoption during the next Florida Building Code modification cycle.

As outlined in the Discussion section above, the authors also believe there is a need to clarify circulation system control requirements in Section R403.5.1.1 of the draft 6th Edition (2017) Florida Energy Conservation Code. This clarification can be made by adding a stipulation to Section R403.5.1.1 that "controls shall be in accordance with Section R403.5.2," which provides specific hot water pump and temperature control requirements.

Acknowledgements

The authors thank the Florida Building Commission and Mo Madani of the Florida Department of Business and Professional Regulation for supporting this work.

References

ANSI/RESNET 301-2014 Addendum A-2015. (2015.) "Amendment on Domestic Hot Water (DHW) Systems." Residential Energy Services Network, Oceanside, CA. Accessed April 2017: http://www.resnet.us/standards/ANSI_RESNET_301-2014_Addendum_A-2015.pdf

Burch, J., and C. Christensen. (2007). Towards Development of an Algorithm for Mains Water Temperature. Proceedings of the 2007 ASES Annual Conference. Cleveland, Ohio. Accessed April 2017: <u>http://citeseerx.ist.psu.edu/viewdoc/summary?doi=10.1.1.515.6885</u>

Burch, J. and J. Thornton. (2012). A Realistic Hot Water Draw Specification for Rating Solar Water Heaters. Denver, Colorado: 2012 World Renewable Energy Forum. Accessed April 2017: <u>http://www.nrel.gov/docs/fy12osti/54539.pdf</u>

Domestic Hot Water System Piping Insulation: Analysis of Benefits and Cost. (2010). Report #: 5928-3_12292010. Upper Marlboro, Maryland: NAHB Research Center. Accessed April 2017: http://www.homeinnovation.com/~/media/Files/Reports/Domestic%20Hot%20Water%20System%20Piping%20Insulation%20-%20Final%20Report.pdf

Henderson, H., and J. Wade. (2014). Disaggregating Hot Water Use and Predicting Hot Water Waste in Five Test Homes. New York: Aries Collaborative. Accessed April 2017: <u>http://www.nrel.gov/docs/fy14osti/61441.pdf</u>

Justification and Background BSR/RESNET 301-2014 Addendum A-201x PD-02. (2014). Residential Energy Services Network, Oceanside, CA. Accessed May 2017: http://www.resnet.us/standards/Just-Back_CMP_DHW_PD-02.pdf

Klein, G. (2014a). Comments on Continuous Maintenance Proposal on Domestic Hot Water Systems (not published). March 3, 2014.

Klein, G. (2014b). DOE ZERH Webinar: Efficient Hot Water Distribution II: How to Get it Right. U.S. Department of Energy. Accessed April 2017:

https://energy.gov/eere/buildings/downloads/doe-zerh-webinar-efficient-hot-waterdistribution-ii-how-get-it-right

Klein, G. (2014c). DOE ZERH Webinar: Efficient Hot Water Distribution I: What's at Stake. U.S. Department of Energy. Accessed April 2017:

https://energy.gov/eere/buildings/downloads/doe-zerh-webinar-efficient-hot-waterdistribution-i-whats-stake

Klein, G. (2015). Comparing the Energy Requirements of Hot Water Circulation System Control Strategies: Preliminary Results. ACEEE Hot Water Forum. Nashville, Tennessee. Accessed April 2017: <u>http://aceee.org/sites/default/files/pdf/conferences/hwf/2015/7C-Klein.pdf</u>

Lutz, J. (2005). Estimating Energy and Water Losses in Residential Hot Water Distribution Systems. LBNL-57199. Berkeley, California: Lawrence Berkeley National Laboratory. Accessed April 2017: <u>http://escholarship.org/uc/item/4nj7m0q6#page-2</u>

Lutz, J., (2011). Water and Energy Wasted during Residential Shower Events: Findings from a pilot field study of hot water distribution systems. LBL-5115E. Berkeley, California: Lawrence Berkeley National Laboratory. Accessed April 2017:

https://eetd.lbl.gov/sites/all/files/water and energy wasted during residential shower even ts findings from a pilot field study of hot water distribution systems lbnl-5115e.pdf

Lutz, J and M. Melody. (2012). Typical Hot Water Draw Patters Based on Field Data. Berkeley, California: Lawrence Berkeley National Laboratory. Accessed April 2017: <u>https://www.osti.gov/scitech/servlets/purl/1127143</u>

Lutz, J. et al. (2011). Hot Water Draw Patterns in Single-Family Houses: Findings from Field Studies. LBNL-4830E. Berkeley, California: Lawrence Berkeley National Laboratory. Accessed April 2017: <u>https://eetd.lbl.gov/sites/all/files/hot_water_draw_patterns_in_single-family_houses_findings_from_field_studies_lbnl-4830e.pdf</u>

Merrigan, T.J. (1988.) "Residential Hot Water Use in Florida and North Carolina." ASHRAE Transactions, Vol. 94, Part 1.

Parker, D. et al. (2015). Estimating Daily Domestic Hot-Water Use in North American Homes. ASHRAE Transactions, Volume 121 Part 2. Atlanta, Georgia: ASHRAE. Accessed April 2017: <u>http://www.fsec.ucf.edu/en/publications/pdf/FSEC-PF-464-15.pdf</u>

Shein, J. (2016). ZERH Webinar: Efficient Hot Water Distribution: You Know that Hot Water Distribution is Important. U.S. Department of Energy. Accessed April 2017:

https://energy.gov/eere/buildings/downloads/zerh-webinar-efficient-hot-water-distributionyou-know-hot-water

Van Decker, G. (2014) Conference call between G. Van Decker, G. Klein, R. Salcido and P. Fairey, March 13, 2014.

APPENDIX

- Literature Review Documents List

- DHW Energy Consumption Calculation Spreadsheet Cover Page

- Draft Proposed DHW Code Language Changes

Literature Review Documents List

National Renewable Energy Laboratory (NREL)

[1] Burch, J. and J. Thornton. (2012). A Realistic Hot Water Draw Specification for Rating Solar Water Heaters. Denver, Colorado: 2012 World Renewable Energy Forum. Accessed April 2017: <u>http://www.nrel.gov/docs/fy12osti/54539.pdf</u>

[2] Henderson, H., and J. Wade. (2014). Disaggregating Hot Water Use and Predicting Hot Water Waste in Five Test Homes. New York: Aries Collaborative. Accessed April 2017: <u>http://www.nrel.gov/docs/fy14osti/61441.pdf</u>

Lawrence Berkeley National Laboratory (LBNL)

[1] Liao, A. et al. (2014). Performance Monitoring of Residential Hot Water Distribution Systems. 2014 ACEEE Summer Study on Energy Efficiency in Buildings. Pacific Grove, California. Accessed April 2017: https://buildings.lbl.gov/sites/all/files/performance_monitoring_of_residential_hot_water_distribution_ __systems.pdf

[2] Lutz, J.D. (2004). Feasibility study and roadmap to improve residential hot water distribution systems. Orlando, Florida: American Water Works Association Annual Conference.

[3] Lutz, J. (2005). Estimating Energy and Water Losses in Residential Hot Water Distribution Systems. LBNL-57199. Berkeley, California: Lawrence Berkeley National Laboratory. Accessed April 2017: http://escholarship.org/uc/item/4nj7m0q6#page-2

[4] Lutz, J. (2008). Water Heaters and Hot Water Distribution Systems. CEC-500-2005-007. Berkeley, California: Lawrence Berkeley National Laboratory. Accessed April 2017: https://eetd.lbl.gov/sites/all/files/water_heaters_and_hot_water_distribution_systems.pdf

[5] Lutz, J., (2011). Water and Energy Wasted during Residential Shower Events: Findings from a pilot field study of hot water distribution systems. LBL-5115E. Berkeley, California: Lawrence Berkeley National Laboratory. Accessed April 2017:

https://eetd.lbl.gov/sites/all/files/water_and_energy_wasted_during_residential_shower_events_findin gs_from_a_pilot_field_study_of_hot_water_distribution_systems_lbnl-5115e.pdf

[6] Lutz, J. et al. (2002). Residential Hot Water Distribution Systems: Roundtable Session. 2002 ACEEE Summer Study on Energy Efficiency in Buildings. Pacific Grove, California. Accessed April 2017: http://aceee.org/files/proceedings/2002/data/papers/SS02_Panel1_Paper11.pdf

[7] Lutz, J. et al. (2011). Hot Water Draw Patterns in Single-Family Houses: Findings from Field Studies. LBNL-4830E. Berkeley, California: Lawrence Berkeley National Laboratory. Accessed April 2017: <u>https://eetd.lbl.gov/sites/all/files/hot_water_draw_patterns_in_single-family_houses_findings_from_field_studies_lbnl-4830e.pdf</u>

DOE Building America

[1] Dentz, J. and E. Ansanelli. (2015). Building America Webinar: Central Multifamily Water Heating Systems [Webinar]. ARIES Collaborative. Accessed April 2017: https://energy.gov/sites/prod/files/2015/01/f19/ba webinar dentz ansanelli 1-21-15 0.pdf

[2] ENERGY STAR[®] Hot Water Systems for High Performance Homes [Webinar]. (2011). U.S. Department of Energy. Accessed April 2017:

https://energy.gov/sites/prod/files/2013/12/f5/es_hot_water_systems.pdf

[3] Klein, G. (2014b). DOE ZERH Webinar: Efficient Hot Water Distribution II: How to Get it Right. U.S. Department of Energy. Accessed April 2017: <u>https://energy.gov/eere/buildings/downloads/doe-zerh-webinar-efficient-hot-water-distribution-ii-how-get-it-right</u>

[4] Klein, G. (2014c). DOE ZERH Webinar: Efficient Hot Water Distribution I: What's at Stake. U.S. Department of Energy. Accessed April 2017: <u>https://energy.gov/eere/buildings/downloads/doe-zerh-webinar-efficient-hot-water-distribution-i-whats-stake</u>

[5] Model Simulating Real Domestic Hot Water Use - Building America Top Innovation. (Undated). U.S. Department of Energy. Accessed April 2017: <u>https://energy.gov/eere/buildings/downloads/building-america-top-innovations-hall-fame-profile-model-simulating-real</u>

[6] Shein, J. (2016). ZERH Webinar: Efficient Hot Water Distribution: You Know that Hot Water Distribution is Important. U.S. Department of Energy. Accessed April 2017: <u>https://energy.gov/eere/buildings/downloads/zerh-webinar-efficient-hot-water-distribution-you-know-hot-water</u>

[7] Zero Energy Ready Home and the Challenge of Hot Water on Demand. (2016). DOE/GO-102016-4745. U.S. Department of Energy. Accessed April 2017: <u>https://energy.gov/sites/prod/files/2016/02/f29/ba_case_study_64821.pdf</u>

General Google Search

[1] Acker, L. and G. Klein. (2006). Benefits of Demand-Controlled Pumping. *Home Energy*. September/October 2006. Accessed April 2017: <u>https://www.taco-hvac.com/images/HomeEnergyArticle.pdf</u>

[2] Ayala, G. and D. Zobrist. (2012). Best Practices for Efficient Hot Water Distribution in Multifamily Buildings. 2012 ACEEE Summer Study on Energy Efficiency in Buildings. Pacific Grove, California. Accessed April 2017: <u>http://aceee.org/files/proceedings/2012/data/papers/0193-000030.pdf</u>

[3] Domestic Hot Water System Piping Insulation: Analysis of Benefits and Cost. (2010). Report #: 5928-3_12292010. Upper Marlboro, Maryland: NAHB Research Center. Accessed April 2017: http://www.homeinnovation.com/~/media/Files/Reports/Domestic%20Hot%20Water%20System%20Pi ping%20Insulation%20-%20Final%20Report.pdf [4] EPA WaterSense[®] Guide for Efficient Hot Water Delivery Systems. (2014). U.S. Environmental Protection Agency. Accessed April 2017: <u>https://www.epa.gov/sites/production/files/2017-01/documents/ws-homes-hot-water-distribution-guide.pdf</u>

[5] Gu, L. (2007). A Simplified Hot Water Distribution System Model. FSEC-PF-429-07. Cocoa, Florida: Florida Solar Energy Center. Accessed April 2017: <u>http://www.fsec.ucf.edu/en/publications/pdf/FSEC-</u> <u>PF-429-07.pdf</u>

[6] Hoeschele, M. and E. Weitzel. (2012). Hot Water Distribution System Model Enhancements. Berkeley, California: Lawrence Berkeley National Laboratory. Accessed April 2017: <u>http://www.nrel.gov/docs/fy13osti/55203.pdf</u>

[7] Hot water Distribution: Distribution Designs and On-Demand Systems [Webpage]. (2014). Atlanta, Georgia: Southface Energy Institute. Accessed April 2017: <u>https://www.eiec.org/wp-content/uploads/2014/11/waterheater_distribution_041614.pdf</u>

[8] Klein, G. (Undated). Saving Water and Energy in Residential Hot Water Distribution Systems. California Energy Commission. Accessed April 2017: <u>https://www1.eere.energy.gov/solar/pdfs/sda_saving_water.pdf</u>

[9] Klein, G. (2006). Hot Water Distribution Research. *Official*. September/October 2006. Accessed April 2017: <u>http://www.iapmo.org/Official%20Articles/2006-</u>
 <u>09%20Hot%20Water%20Distribution%20Research.pdf</u>

[10] LEED BD+C: Homes v4 Efficient Hot Water Distribution System Requirements. (Undated). U.S. Green Building Council. Accessed April 2017: <u>http://www.usgbc.org/credits/homes-high-rise/v4-draft/eac2</u>

[11] Maguire, J. et al. (2011). An Analysis Model for Domestic Hot Water Distribution Systems. NREL/CP-5500-51674. 5th International Conference on Energy Sustainability and Fuel Cells. August 2011.
 Washington D.C. Accessed April 2017: <u>http://www.nrel.gov/docs/fy12osti/51674.pdf</u>

[12] Weitzel, E. and M. Hoeschele. (2014). Evaluating Domestic Hot Water Distribution System Options with Validated Analysis Models. Golden, Colorado: National Renewable Energy Laboratory. Accessed April 2017: <u>http://www.nrel.gov/docs/fy14osti/62848.pdf</u>

Other

[1] ANSI/RESNET 301-2014 Addendum A-2015. (2015.) "Amendment on Domestic Hot Water (DHW) Systems." Residential Energy Services Network, Oceanside, CA. Accessed April 2017: http://www.resnet.us/standards/ANSI_RESNET_301-2014_Addendum_A-2015.pdf

[2] Burch, J., and C. Christensen. (2007). Towards Development of an Algorithm for Mains Water Temperature. *Proceedings of the 2007 ASES Annual Conference*. Cleveland, Ohio. Accessed April 2017: <u>http://citeseerx.ist.psu.edu/viewdoc/summary?doi=10.1.1.515.6885</u>

[3] California Building Energy Efficiency Standards - 2013 Residential Compliance. (2014). California Energy Commission. Accessed April 2017:

http://www.energy.ca.gov/title24/2013standards/draft_res_compliance_forms/2013-CF2R-PLMB-02-NonHERS-SingleDwellingUnitHotWaterSystemDist.pdf [4] Florida Building Code, Energy Conservation, 5th Edition (2014). (2015). Country Club Hills, IL: International Code Council, Inc. Accessed April 2017:

http://floridabuilding2.iccsafe.org/app/book/toc/2014/Florida/Energy%20Conservation%20Code/index. html

[5] International Energy Conservation Code. (2015). Country Club Hills, Illinois: International Code Council. Accessed April 2017: <u>https://codes.iccsafe.org/public/document/toc/545/</u>

[6] Justification and Background BSR/RESNET 301-2014 Addendum A-201x PD-02. (2014) Residential Energy Services Network, Oceanside, CA. Accessed May 2017: <u>http://www.resnet.us/standards/Just-Back_CMP_DHW_PD-02.pdf</u>

[7] Klein, G. (2014a). Comments on Continuous Maintenance Proposal on Domestic Hot Water Systems (not published). March 3, 2014.

[8] Klein, G. (2015). Comparing the Energy Requirements of Hot Water Circulation System Control Strategies: Preliminary Results. ACEEE Hot Water Forum. Nashville, Tennessee. Accessed April 2017: http://aceee.org/sites/default/files/pdf/conferences/hwf/2015/7C-Klein.pdf

[9] Lutz, J and M. Melody. (2012). Typical Hot Water Draw Patters Based on Field Data. Berkeley, California: Lawrence Berkeley National Laboratory. Accessed April 2017: https://www.osti.gov/scitech/servlets/purl/1127143

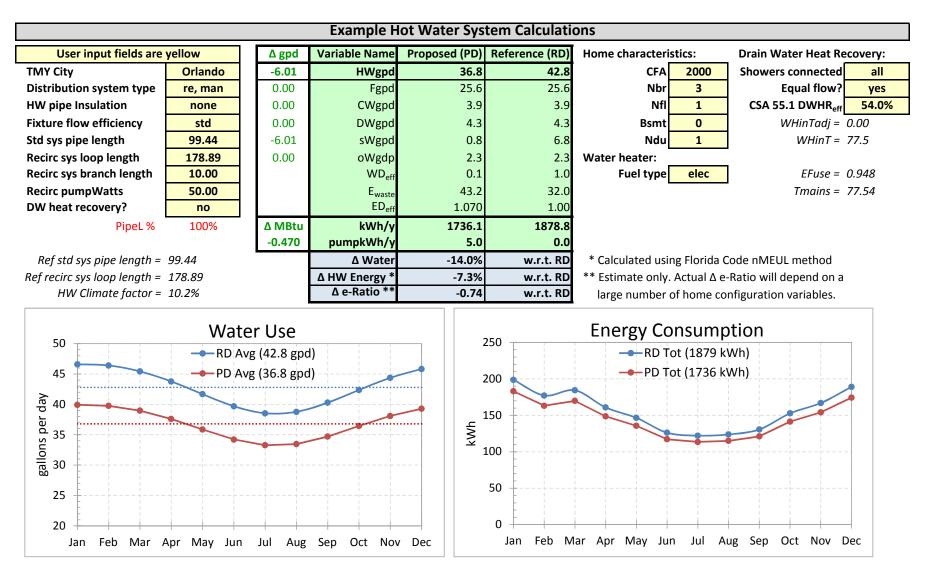
[10] Masiello, J. and D. Parker. (2002). Factors Influencing Water Heating Energy Use and Peak Demand in a Large Scale Residential Monitoring Study. Proceedings of the 2002 Summer Study on Energy Efficiency in Buildings. Pacific Grove, California. Accessed April 2017: <u>http://aceee.org/files/proceedings/2002/data/papers/SS02_Panel1_Paper13.pdf</u>

[11] Parker, D. et al. (2015). Estimating Daily Domestic Hot-Water Use in North American Homes. *ASHRAE Transactions, Volume 121 Part 2*. Atlanta, Georgia: ASHRAE. Accessed April 2017: <u>http://www.fsec.ucf.edu/en/publications/pdf/FSEC-PF-464-15.pdf</u>

[12] Wendt, R., E. Baskin, and D. Durfee. (2004). Evaluation of residential hot water distribution systems by numerical simulation. Final report, Building Technology Center, Oak Ridge, Tennessee: Oak Ridge National Laboratory. Accessed May 2017:

https://www.documents.dgs.ca.gov/bsc/cal_evnt/prpsd_chngs/documents/2007/ref_mat_ppfa_attach _3.pdf

[13] Wiehagen, J., and J.L. Sikora. (2003). Performance Comparison of Residential Hot Water Systems. NREL/SR-550-32922. Golden, Colorado: National Renewable Energy Laboratory. Accessed April 2017: http://www.nrel.gov/docs/fy03osti/32922.pdf



rated EF gas	0.83
rated EF elec	1.70
use rated EFs?	no

PROPOSED DOMESTIC HOT WATER SYSTEM CHANGES

[Adapted from ANSI/RESNET 301-2014 Addendum A-2015]

TABLE R405.5.2(1)— SPECIFICATIONS FOR THE STANDARD REFERENCE ANDPROPOSED DESIGNS. Modify as follows:

TABLE R405.5.2(1) SPECIFICATIONS FOR THE STANDARD REFERENCE AND PROPOSED DESIGNS

BUILDING COMPONENT	STANDARD REFERENCE DESIGN	PROPOSED DESIGN
Heating ^{d, e, f, g}	As proposed Fuel Type: Same as proposed Use (gal/day): same as proposed design determined in accordance with Appendix #	<u>Fuel Type:</u> As proposed <u>Use (Gg</u> al/day):= 30 + (10 ×N_{br}) <u>determined in accordance with</u> <u>Appendix #</u>
	Efficiency: in accordance with prevailing Federal minimum standards	Efficiency: As proposed
	Energy Consumption: determined in accordance with Appendix #.	Energy Consumption: determined in accordance with Appendix #.

[All other parts of the table to remain unchanged.]

Add new Appendix # to read as follows:

APPENDIX

CALCULATION OF HOT WATER ENERGY CONSUMPTION

#-1 Domestic Hot Water (DHW) System Modeling. Domestic hot water energy consumption shall be modeled and simulated monthly or more frequently using monthly or more frequent simulation time steps in accordance with Sections #-1.1 through #-2.2. Annual domestic hot water energy consumption shall be set equal to the sum of the simulated monthly values.

#-1.1 Standard Reference Design Hot Water Use. Domestic hot water system use in gallons per day for the Standard Reference Design shall be determined in accordance with Equation #-1

$\underline{HWgpd} = (refDWgpd+refCWgpd+F_{mix}*(refFgpd+refWgpd))*Ndu \qquad Eq. \#-1$

where:

 $\frac{HWgpd = gallons \text{ per day of hot water use}}{refDWgpd = reference dishwasher gallons \text{ per day} = ((88.4+34.9*Nbr)*8.16)/365}$ $\frac{refCWgpd = reference clothes washer gallons \text{ per day} = (4.52*(164+46.5*Nbr))*((3*2.08+1.59)/(2.874*2.08+1.59))/365}$

$\mathbf{E} = 1 \left((\mathbf{T} - \mathbf{T}) \right) $						
$\frac{F_{mix} = 1 - ((T_{set} - T_{use})/(T_{set} - T_{mains}))}{where}$						
$T_{set} = Water heater set point temperature = 125 F$						
$T_{use} = Temperature of mixed water at fixtures = 105 F$						
$\underline{T_{\text{mains}} = (T_{\text{amb},\text{avg}} + offset) + ratio * (\Delta T_{\text{amb},\text{max}} / 2) * \sin(0.986 * (\text{day}\# - 1))$	15 - lag) - 90)					
where	<u>10 (ug) (0)</u>					
T_{mains} = temperature of potable water supply entering residence ((°F)					
$T_{amb,avg}$ = annual average ambient air temperature (°F)						
$\Delta T_{amb,max}$ = maximum difference between monthly average ambient	air					
temperatures (e.g., $T_{amb,avg,july} - T_{amb,avg,january}$) (°F)						
0.986 = degrees/day (360/365)						
day# = Julian day of the year (1-365)						
<u>offset = $6^{\circ}F$</u>						
<u>ratio</u> = $0.4 + 0.01 (T_{amb,avg} - 44)$						
$lag = 35 - 1.0 (T_{amb,avg} - 44)$						
refFgpd = 14.6 + 10.0*Nbr = reference climate-normalized daily fixture	water use (in gallons per					
<u>day)</u>						
$refWgpd = 9.8*Nbr^{0.43} = reference climate-normalized daily hot water v$	vaste due to distribution					
system losses (in gallons per day)						
$\frac{\text{where}}{\text{where}}$						
<u>Nbr = number of bedrooms in each dwelling unit</u> Ndu = number of like dwelling units						
<u>Nuu – humber of fike dweining units</u>						
#-2 Proposed Design Hot Water Use. Domestic hot water system use in gallor	ns per day for the Proposed					
Design shall be determined in accordance with Equation #-2						
$\underline{HWgpd} = (\underline{DWgpd} + \underline{CWgpd} + \underline{F_{eff}}^* \underline{adjF_{mix}}^* (refFgpd + oWgpd)$	T # 2					
+ sWgpd * WD _{eff})) * Ndu	Eq. #-2					
+ sWgpd * WD _{eff})) * Ndu	Eq. #-2					
+ sWgpd * WD _{eff})) * Ndu where: HWgpd = gallons per day of hot water use in Rated home	Eq. #-2					
+ sWgpd * WD _{eff})) * Ndu where: <u>HWgpd = gallons per day of hot water use in Rated home</u> <u>DWgpd = dishwasher gallons per day = ((88.4+34.9*Nbr)*8.16)/365</u>	Eq. #-2					
+ sWgpd * WD _{eff})) * Ndu where: <u>HWgpd = gallons per day of hot water use in Rated home</u> <u>DWgpd = dishwasher gallons per day = ((88.4+34.9*Nbr)*8.16)/365</u> <u>CWgpd = clothes washer gallons per day =</u>						
$\frac{+ sWgpd * WD_{eff}) * Ndu}{where:}$ $\frac{HWgpd = gallons per day of hot water use in Rated home}{DWgpd = dishwasher gallons per day = ((88.4+34.9*Nbr)*8.16)/365}$ $\frac{CWgpd = clothes washer gallons per day = ((38.4+34.9*Nbr)*8.16)/365}{(4.52*(164+46.5*Nbr))*((3*2.08+1.59)/(2.874*2.08+1.59))/(2.874*2.08+1.59))/(2.874*2.08+1.59)/(2.874*2.08+1.59))$						
$\frac{+ sWgpd * WD_{eff}) * Ndu}{where:}$ $\frac{HWgpd = gallons per day of hot water use in Rated home}{DWgpd = dishwasher gallons per day = ((88.4+34.9*Nbr)*8.16)/365}$ $CWgpd = clothes washer gallons per day = ((38.2+34.9*Nbr))(2.874*2.08+1.59)/(2.874*2.08+1.59))/(2.874*2.08+1.59)/(2.874*2.08+1.59))$						
$+ sWgpd * WD_{eff})) * Ndu$ where: $HWgpd = gallons per day of hot water use in Rated home$ $DWgpd = dishwasher gallons per day = ((88.4+34.9*Nbr)*8.16)/365$ $CWgpd = clothes washer gallons per day = ((88.4+34.9*Nbr)*8.16)/365$ $CWgpd = clothes washer gallons per day = ((164+46.5*Nbr))*((3*2.08+1.59)/(2.874*2.08+1.59))/(2.874*2.08+1.59))/(2.874*2.08+1.59)/(2.874*2.08+1.59))/(2.874*2.08+1.59)/(2.874*2.08+1.59))/(2.874*2.08+1.59)/(2.874*2.08+1.59))/(2.874*2.08+1.59)/(2.874*2.08+1.59))/(2.874*2.08+1.59)/(2.874*2.08+1.59))/(2.874*2.08+1.59)/(2.874*2.08+1.59))/(2.874*2.08+1.59)/(2.874*2.08+1.59)/(2.874*2.08+1.59)/(2.874*2.08+1.59))/(2.874*2.08+1.59)/(2.874*2.08+1.59)/(2.874*2.08+1.59))/(2.874*2.08+1.59)/(2.874*2.08+1.59))/(2.874*2.08+1.59)/(2.874*2.08+1.59)/(2.874*2.08+1.59)/(2.874*2.08+1.59))/(2.874*2.08+1.59)/(2$	<u>365</u>					
$\frac{+ sWgpd * WD_{eff}) * Ndu}{where:}$ $\frac{HWgpd = gallons per day of hot water use in Rated home}{DWgpd = dishwasher gallons per day = ((88.4+34.9*Nbr)*8.16)/365}$ $CWgpd = clothes washer gallons per day = ((4.52*(164+46.5*Nbr))*((3*2.08+1.59)/(2.874*2.08+1.59))/(2.874*2.08+1.59))/(2.874*2.08+1.59))/(2.874*2.08+1.59)/(2.874*2.08+1.59))/(2.874*2.08+1.59)/(2.874*2.08+1.59))/(2.874*2.08+1.59)/(2.874*2.08+1.59))/(2.874*2.08+1.59)/(2.874*2.08+1.59))/(2.874*2.08+1.59)/(2.874*2.08+1.59))/(2.874*2.08+1.59)/(2.874*2.08+1.59))/(2.874*2.08+1.59)/(2.874*2.08+1.59))/(2.874*2.08+1.59)/(2.874*2.08+1.59)/(2.874*2.08+1.59)/(2.874*2.08+1.59))/(2.874*2.08+1.59)/(2.874*2.08+1.59))/(2.874*2.08+1.59)/(2.874*2.08+1.59)/(2.874*2.08+1.59))/(2.874*2.08+1.59)/(2.874*2.08+1.59))/(2.874*2.08+1.59)/(2.874*2.08+1.59))/(2.874*2.08+1.59)/(2.874*2.08+1.59))/(2.874*2.08+1.59)/(2.874*2.08+1.59))/(2.874*2.08+1.59)/(2.874*2.08+1.59))/(2.874*2.08+1.59)/(2.874*2.08+1.59))/(2.874*2.08+1.59)/(2.874*2.08+1.59))/(2.874*2.08+1.59))/(2.874*2.08+1.59))/(2.874*2.08+1.59))/(2.874*2.08+1.59))/(2.874*2.08+1.59))/(2.874*2.08+1.59))/(2.874*2.08+1.59))/(2.874*2.08+1.59))/(2.874*2.08+1.59)/(2.874*2.08+1.59))/(2.874*2.08+1.59)/(2.874*2.08+1.59))/(2.874*2.08+1.59$	<u>365</u>					
$\frac{+ sWgpd * WD_{eff}) * Ndu}{where:}$ $\frac{HWgpd = gallons per day of hot water use in Rated home}{DWgpd = dishwasher gallons per day = ((88.4+34.9*Nbr)*8.16)/365}$ $CWgpd = clothes washer gallons per day = ((4.52*(164+46.5*Nbr))*((3*2.08+1.59)/(2.874*2.08+1.59))/(3*2.08+1.59)/(2.874*2.08+1.59))/(3*2.08+1.59)/(2.874*2.08+1.59))/(3*2.08+1.59)/(2.874*2.08+1.59))/(3*2.08+1.59)/(2.874*2.08+1.59))/(3*2.08+1.59)/(2.874*2.08+1.59))/(3*2.08+1.59)/(2.874*2.08+1.59))/(3*2.08+1.59)/(2.874*2.08+1.59))/(3*2.08+1.59)/(3*2.08+1.59))/(3*2.08+1.59)/(3*2.08+1.59))/(3*2.08+1.59)/(3*2.08+1.59)/(3*2.08+1.59))/(3*2.08+1.59)/(3*2.08+1.59))/(3*2.08+1.59)/(3*2.08+1.59))/(3*2.08+1.59))/(3*2.08+1.59)/(3*2.08+1.59))/(3*2.08+1.59))/(3*2.08+1.59)/(3*2.08+1.59))/(3*2.08+1.59))/(3*2.08+1.59)/(3*2.08+1.59)$	<u>365</u>					
$\frac{+ sWgpd * WD_{eff}) * Ndu}{where:}$ $\frac{HWgpd = gallons per day of hot water use in Rated home}{DWgpd = dishwasher gallons per day = ((88.4+34.9*Nbr)*8.16)/365}$ $CWgpd = clothes washer gallons per day = ((4.52*(164+46.5*Nbr))*((3*2.08+1.59)/(2.874*2.08+1.59))/(2.874*2.08+1.59))/(2.874*2.08+1.59))/(2.874*2.08+1.59)/(2.874*2.08+1.59)/(2.874*2.08+1.59))/(2.874*2.08+1.59)/(2.874*2.08+1.59))/(2.874*2.08+1.59)/(2.874*2.08+1.59))/(2.874*2.08+1.59))/(2.874*2.08+1.59))/(2.874*2.08+1.59)/(2.874*2.08+1.59))/(2.874*2.08+1.59)/(2.874*2.08+1.59))/(2.874*2.08+1.59)/(2.874*2.08+1.59)/(2.874*2.08+1.59))/(2.874*2.08+1.59)/(2.874*2.08+1.59)/(2.874*2.08+1.59))/(2.874*2.08+1.59)/(2.874*2.08+1.59)/(2.874*2.08+1.59)/(2.874*2.08+1.59)/(2.874*2.08+1.59))/(2.874*2.08+1.59)/(2.874*2.08+1.59))/(2.874*2.08+1.59)/(2.874*$	<u>365</u> <u>Feff</u> <u>1.00</u>					
$\frac{+ sWgpd * WD_{eff}) * Ndu}{where:}$ $\frac{HWgpd = gallons per day of hot water use in Rated home}{DWgpd = dishwasher gallons per day = ((88.4+34.9*Nbr)*8.16)/365}{CWgpd = clothes washer gallons per day = ((4.52*(164+46.5*Nbr))*((3*2.08+1.59)/(2.874*2.08+1.59))/3}{F_{eff} = fixture effectiveness in accordance with Table #(1)}{Table #(1) Hot water fixture effectiveness}$ $\frac{Plumbing Fixture Description}{Standard-flow: showers <2.5 gpm and faucets <2.2 gpm}{Low-flow: all showers and faucets <2.0 gpm}$ $\frac{adjF_{mix} = 1 - ((T_{set} - T_{use})/(T_{set} - WH_{in}T))}{where}$	<u>365</u> <u>Feff</u> <u>1.00</u>					
$\frac{+ sWgpd * WD_{eff}) * Ndu}{where:}$ $\frac{HWgpd = gallons per day of hot water use in Rated home}{DWgpd = dishwasher gallons per day = ((88.4+34.9*Nbr)*8.16)/365}{CWgpd = clothes washer gallons per day = ((4.52*(164+46.5*Nbr))*((3*2.08+1.59)/(2.874*2.08+1.59))/3}{F_{eff} = fixture effectiveness in accordance with Table #(1)}$ $\frac{F_{eff} = fixture effectiveness in accordance with Table #(1)}{Table #(1) Hot water fixture effectiveness}$ $\frac{Plumbing Fixture Description}{Standard-flow: showers < 2.5 gpm and faucets < 2.2 gpm}{Low-flow: all showers and faucets < 2.0 gpm}$ $\frac{adjF_{mix} = 1 - ((T_{set} - T_{use})/(T_{set} - WH_{in}T))}{where}$ $T_{set} = 125 ^{\circ}F = water heater set point temperature}$	<u>365</u> <u>Feff</u> <u>1.00</u>					
$\frac{+ sWgpd * WD_{eff}) * Ndu}{where:}$ $\frac{HWgpd = gallons per day of hot water use in Rated home}{DWgpd = dishwasher gallons per day = ((88.4+34.9*Nbr)*8.16)/365}{CWgpd = clothes washer gallons per day = ((4.52*(164+46.5*Nbr))*((3*2.08+1.59)/(2.874*2.08+1.59))/3}{F_{eff} = fixture effectiveness in accordance with Table #(1)}$ $\frac{Table #(1) Hot water fixture effectiveness}{Table #(1) Hot water fixture effectiveness}$ $\frac{Plumbing Fixture Description}{Standard-flow: showers <2.5 gpm and faucets <2.2 gpm}{Low-flow: all showers and faucets <2.0 gpm}$ $\frac{adjF_{mix} = 1 - ((T_{set} - T_{use})/(T_{set} - WH_{in}T))}{where}$ $\frac{T_{set} = 125 \text{ °F} = water heater set point temperature}{T_{use} = 105 \text{ °F} = temperature of mixed water at fixtures}$	<u>365</u> <u>Feff</u> <u>1.00</u>					
$\frac{+ sWgpd * WD_{eff}) * Ndu}{where:}$ $\frac{HWgpd = gallons per day of hot water use in Rated home}{DWgpd = dishwasher gallons per day = ((88.4+34.9*Nbr)*8.16)/365}{CWgpd = clothes washer gallons per day = ((88.4+34.9*Nbr)*8.16)/365}{CWgpd = clothes washer gallons per day = ((4.52*(164+46.5*Nbr))*((3*2.08+1.59)/(2.874*2.08+1.59))/3}{F_{eff} = fixture effectiveness in accordance with Table #(1)}$ $\frac{Table #(1) Hot water fixture effectiveness}{Table #(1)}$ $\frac{Plumbing Fixture Description}{Standard-flow: showers \le 2.5 gpm and faucets \le 2.2 gpm}{Low-flow: all showers and faucets \le 2.0 gpm}$ $\frac{adjF_{mix} = 1 - ((T_{set} - T_{use})/(T_{set} - WH_{in}T))}{where}$ $\frac{T_{set} = 125 ^{\circ}F = water heater set point temperature}{T_{use} = 105 ^{\circ}F = temperature of mixed water at fixtures}$ $\frac{WH_{in}T = water heater inlet temperature}{T_{use}}$	<u>365</u> <u>Feff</u> <u>1.00</u>					
$\frac{+ sWgpd * WD_{eff}) * Ndu}{where:}$ $\frac{HWgpd = gallons per day of hot water use in Rated home}{DWgpd = dishwasher gallons per day = ((88.4+34.9*Nbr)*8.16)/365}{CWgpd = clothes washer gallons per day = ((4.52*(164+46.5*Nbr))*((3*2.08+1.59)/(2.874*2.08+1.59))/3}{(4.52*(164+46.5*Nbr))*((3*2.08+1.59)/(2.874*2.08+1.59))/3}$ $F_{eff} = fixture effectiveness in accordance with Table #(1)$ $\frac{Table #(1) Hot water fixture effectiveness}{Table #(1)}$ $\frac{Plumbing Fixture Description}{Standard-flow: showers <2.5 gpm and faucets <2.2 gpm}{Low-flow: all showers and faucets <2.0 gpm}$ $\frac{adjF_{mix} = 1 - ((T_{set} - T_{use})/(T_{set} - WH_{in}T))}{where}$ $\frac{T_{set} = 125 ^{\circ}F = water heater set point temperature}{T_{use} = 105 ^{\circ}F = temperature of mixed water at fixtures}$ $\frac{WH_{in}T = water heater inlet temperature}{where}$	<u>Feff</u> <u>1.00</u> 0.95					
$\frac{+ sWgpd * WD_{eff}) * Ndu}{where:}$ $\frac{HWgpd = gallons per day of hot water use in Rated home}{DWgpd = dishwasher gallons per day = ((88.4+34.9*Nbr)*8.16)/365}{CWgpd = clothes washer gallons per day = ((38.4+34.9*Nbr)*8.16)/365}{CWgpd = clothes washer gallons per day = ((38.4+34.9*Nbr)*8.16)/(2.874*2.08+1.59)/(2.874$	<u>Feff</u> <u>1.00</u> 0.95					
$\frac{+ sWgpd * WD_{eff}) * Ndu}{where:}$ $\frac{HWgpd = gallons per day of hot water use in Rated home}{DWgpd = dishwasher gallons per day = ((88.4+34.9*Nbr)*8.16)/365}{CWgpd = clothes washer gallons per day = ((88.4+34.9*Nbr)*8.16)/365}{F=f = fixture effectiveness in accordance with Table #(1)}{Table #(1)}$	<u>Feff</u> <u>1.00</u> 0.95					
$\frac{+ sWgpd * WD_{eff}) * Ndu}{where:}$ $\frac{HWgpd = gallons per day of hot water use in Rated home}{DWgpd = dishwasher gallons per day = ((88.4+34.9*Nbr)*8.16)/365}{CWgpd = clothes washer gallons per day = ((88.4+34.9*Nbr)*8.16)/365}{Fermities with a clother the two and the systems and where WH_inTa accordance with equation #-5}{WH_inT = T_{mains}, for all other hot water systems}$	$\frac{\mathbf{F}_{eff}}{1.00}$ 0.95					
$\frac{+ sWgpd * WD_{eff}) * Ndu}{where:}$ $\frac{HWgpd = gallons per day of hot water use in Rated home}{DWgpd = dishwasher gallons per day = ((88.4+34.9*Nbr)*8.16)/365}{CWgpd = clothes washer gallons per day = ((88.4+34.9*Nbr)*8.16)/365}{F=f = fixture effectiveness in accordance with Table #(1)}{Table #(1)}$	$\frac{\mathbf{F}_{eff}}{1.00}$ 0.95					
$\frac{+ sWgpd * WD_{eff}) * Ndu}{where:}$ $\frac{HWgpd = gallons per day of hot water use in Rated home}{DWgpd = dishwasher gallons per day = ((88.4+34.9*Nbr)*8.16)/365}{CWgpd = clothes washer gallons per day = ((4.52*(164+46.5*Nbr))*((3*2.08+1.59)/(2.874*2.08+1.59))/.7}{F_{eff} = fixture effectiveness in accordance with Table #(1)}$ $\frac{Table #(1) Hot water fixture effectiveness}{Table #(1) Hot water fixture effectiveness}$ $\frac{Plumbing Fixture Description}{Standard-flow: showers <2.5 gpm and faucets <2.2 gpm}{Low-flow: all showers and faucets <2.0 gpm}$ $\frac{adjF_{mix} = 1 - ((T_{set} - T_{use})/(T_{set} - WH_{in}T))}{where}$ $\frac{T_{set} = 125 ^{\circ}F = water heater set point temperature}{T_{use} = 105 ^{\circ}F = temperature of mixed water at fixtures}$ $\frac{WH_{in}T = water heater inlet temperature}{where}$ $\frac{WH_{in}T = T_{mains} + WH_{in}T_{adj} \text{ for DWHR systems and where WH_{in}T_{a}}{accordance with equation #-5}$ $\frac{WH_{in}T = T_{mains} \text{ for all other hot water systems}}{T_{mains} = temperature of potable water supply entering the residen}$	$\frac{\overline{F_{eff}}}{1.00}$ 0.95 $\frac{1}{0.95}$ $\frac{1}{0.95}$ $\frac{1}{0.95}$	1				
$\frac{+ sWgpd * WD_{eff}) * Ndu}{where:}$ $\frac{HWgpd = gallons per day of hot water use in Rated home}{DWgpd = dishwasher gallons per day = ((88.4+34.9*Nbr)*8.16)/365}{CWgpd = clothes washer gallons per day = ((88.4+34.9*Nbr)*8.16)/365}{(4.52*(164+46.5*Nbr))*((3*2.08+1.59)/(2.874*2.08+1.59))/.}$ $F_{eff} = fixture effectiveness in accordance with Table #(1)$ $\frac{Table #(1) Hot water fixture effectiveness}{Table #(1)}$ $\frac{Plumbing Fixture Description}{Standard-flow: showers <2.5 gpm and faucets <2.2 gpm}{Low-flow: all showers and faucets <2.0 gpm}$ $\frac{adjF_{mix} = 1 - ((T_{set} - T_{use})/(T_{set} - WH_{in}T))}{where}$ $\frac{T_{set} = 125 \text{ °F} = water heater set point temperature}{T_{use} = 105 \text{ °F} = temperature of mixed water at fixtures}}$ $\frac{WH_{in}T = T_{mains} + WH_{in}T_{adj} \text{ for DWHR systems and where WH_{in}T_{a}}{accordance with equation #-5}}$ $\frac{WH_{in}T = T_{mains} for all other hot water systems}{T_{mains} = temperature of potable water supply entering the residen with Section #-1}$	$\frac{\overline{F_{eff}}}{1.00}$ 0.95 $\frac{1}{0.95}$ $\frac{1}{0.95}$ $\frac{1}{0.95}$:				

oWgpd = refWgpd * oFrac * (1-oCD _{eff})		Eq. #-3						
where								
\overline{OW} gpd = daily standard operating condition waste hot water quantity								
$\overline{oFrac} = 0.25 = \text{fraction of hot water waste from standard operating conditions}$								
oCD _{eff} = Approved Hot Water Operating Condition Control Device effectiveness								
$\frac{1}{(\text{default} = 0.0)}$								
sWgpd = (refWgpd – refWgpd * oFrac) * pRatio * ;	sysFactor	Eq. #-4						
where	•							
\overline{sWgpd} = daily structural waste hot water quantity								
refWgpd = reference climate-normalized distribution	on system waste	water use calculated in						
accordance with Section #-1.1		······································						
oFrac = 0.25 = fraction of hot water waste from star	ndard operating	conditions						
pRatio = hot water piping ratio	ilduru operunig	<u>conditions</u>						
where								
for Standard systems:								
pRatio = PipeL / refPipeL								
where								
<u>PipeL = measured length of hot water pipi</u>	ng from the hot	water heater to the farthest						
hot water fixture, measured longitudin	ally from plans,	assuming the hot water						
piping does not run diagonally, plus 10	0 feet of piping f	for each floor level, plus 5						
feet of piping for unconditioned basen	nents (if any)	· · ·						
$refPipeL = 2*(CFA/Nfl)^{0.5} + 10*Nfl + 5*E$		piping length for Reference						
Home								
where								
\overline{CFA} = conditioned floor area								
$\overline{Nfl} = number of conditioned floor levels in$	n the residence.	including conditioned						
basements		<u> </u>						
Bsmt = presence = 1.0 or absence = 0.0 of	an unconditione	d basement in the residence						
for recirculation systems:	un une onditione							
1011000000000000000000000000000000000								
where								
BranchL = measured length of the branch h	ot water piping	from the recirculation loop to						
the farthest hot water fixture from the r								
from plans, assuming the branch hot wa								
$\underline{sysFactor} = hot water distribution system factor$		not run ulugonuny						
Table #(2) Hot Water Distribution System Insulation Factors								
		actor						
Distribution System Description	<u>No pipe</u>	<u>≥R-3 pipe</u>						
	insulation	<u>insulation</u>						
Standard systems	<u>1.00</u>	0.90						
Recirculation systems	<u>1.11</u>	<u>1.00</u>						
WD_{eff} = distribution system water use effectiveness from Table #(3)								
• • • • • • • • • • • • • • • • • • •								

Table #(3) Distribution system water use effectiveness

Distribution System Description	<u>WD_{eff}</u>
Standard systems	<u>1.00</u>
Recirculation systems	<u>0.10</u>

<u>Ndu = number of dwelling units</u>

#-2.1 Drain Water Heat Recovery (DWHR) Units

If DWHR unit(s) is (are) installed in the Rated Home, the water heater potable water supply temperature adjustment ($WH_{in}T_{adj}$) shall be calculated in accordance with Equation #-5.

Justinent () II man be curculated in accordance () III Equation () 51	
<u>WH_{in}T_{adj} =Ifrac*(DWHR_{in}T-T_{mains})*DWHR_{eff}*PLC*LocF*FixF</u>	Eq. #-5
where	
<u>WH_{in}T_{adj} = adjustment to water heater potable supply inlet temperature (°F)</u>	
If $rac = 0.56 + 0.015$ *Nbr $- 0.0004$ *Nbr ² = fraction of hot water use impacted by	DWHR
$DWHR_{in}T = 97 ^{\circ}F$	
T_{mains} = calculated in accordance with Section #-1.1	
$\overline{\text{DWHR}}_{\text{eff}}$ = Drain Water Heat Recovery Unit efficiency as rated and labeled in a	accordance with
<u>CSA 55.1</u>	
where	
$\overline{DWHR_{eff}} = DWHR_{eff} * 1.082$ if low-flow fixtures are installed in accordance	with Table #(1)
PLC = 1 - 0.0002*pLength = piping loss coefficient	
where	
for standard systems:	
pLength = pipeL as measured accordance with Section #-2	
for an airculation systemat	

for recirculation systems:

pLength = branchL as measured in accordance with Section #-2

LocF = a performance factor based on the installation location of the DWHR determined from Table $\frac{\#(4)}{}$

Table#(4) Location factors for DWHR placement

DRHR Placement	LocF
Supplies pre-heated water to both the fixture cold water piping	1 000
and the hot water heater potable supply piping	<u>1.000</u>
Supplies pre-heated water to only the hot water heater potable	0 777
supply piping	<u>0.777</u>
Supplies pre-heated water to only the fixture cold water piping	0.777

<u>FixF = Fixture Factor</u>

where

FixF = 1.0 if all of the showers in the home are connected to DWHR units

 $\underline{FixF} = 0.5$ if there are 2 or more showers in the home and only 1 shower is connected to a <u>DWHR unit.</u>

#-2.2 Hot Water System Annual Energy Consumption

Service hot water energy consumption shall be calculated using Approved Software Tools and the provisions of Section #-1, Section #-2 and Section #-2.1 shall be followed to determine appropriate inputs to the calculations.

If the Proposed Design includes a hot water recirculation system, the annual electric consumption of the recirculation pump shall be added to the total hot water energy consumption. The recirculation pump kWh/y shall be calculated using Equation #-6

pumpkWh/y = pumpW * Efact	Eq. #-6

where:

pumpW = pump power in watts (default pumpW = 50 watts)Efact = factor selected from Table #(5)

 Table #(5) Annual electricity consumption factor

for hot water recirculation system pumps
--

Recirculation System Description	<u>Efact</u>
Recirculation without control or with timer control	8.76

Recirculation with temperature control	<u>1.46</u>
Recirculation with demand control (presence sensor)	<u>0.15</u>
Recirculation with demand control (manual)	<u>0.10</u>

Results from standard hot water energy consumption calculations considering only tested Energy Factor data (stdEC_{HW}) shall be adjusted to account for the energy delivery effectiveness of the hot water distribution system in accordance with equation #-7.

 $EC_{HW} = stdEC_{HW} * (E_{waste} + 128) / 160$

Eq. #-7

Eq. #-8

where E_{waste} is calculated in accordance with equation #-8. $\underline{E}_{\text{waste}} = \mathbf{oEW}_{\text{fact}} * (1 - \mathbf{oCD}_{\text{eff}}) + \mathbf{sEW}_{\text{fact}} * \mathbf{pEratio}$

where

 $oEW_{fact} = EW_{fact} * oFrac = standard operating condition portion of hot water energy waste$ where $\underline{EW}_{fact} = energy$ waste factor in accordance with Table #(6) oCD_{eff} is in accordance with Section #-2 $\underline{sEW}_{fact} = \underline{EW}_{fact} - \underline{oEW}_{fact} = structural portion of hot water energy waste$ pEratio = piping length energy ratio where for standard system: pEratio = PipeL / refpipeL for recirculation systems: pEratio = LoopL / refLoopL and where LoopL = hot water recirculation loop piping length including both supply and return sides of the loop, measured longitudinally from plans, assuming the hot water piping does not run diagonally, plus 20 feet of piping for each floor level greater than one plus 10 feet of piping for unconditioned basements. refLoopL = 2.0*refPipeL - 20

<u>Table #(6) Hot water distribution system</u> relative annual energy waste factors

	<u>EW</u> _{fact}	
Distribution System Description	No pipe	<u>≥R-3 pipe</u>
	insulation	insulation
Standard systems	<u>32.0</u>	<u>28.8</u>
Recirculation without control or with timer control	<u>500</u>	<u>250</u>
Recirculation with temperature control	<u>375</u>	<u>187.5</u>
Recirculation with demand control (presence sensor)	<u>64.8</u>	<u>43.2</u>
Recirculation with demand control (manual)	<u>43.2</u>	<u>28.8</u>